LEO30Tplus

Technical data

PERFORMANCE

Working height, max. (300 kg / 400 kg)	30,00 m / 27,00 m
Working height, max. (both sides narrow)	25,00 m
Platform height, max. (one side narrow)	27,00 m
Platform height, max. (300 kg / 400 kg)	28,00 m / 25,00 m
Platform height, max. (both sides narrow)	23,00 m
Platform height, max. (one side narrow)	25,00 m
Horizontal outreach, max. (400 kg)	12,70 m
Horizontal outreach, max. (300 kg)	14,00 m
Horizontal outreach, max. (140 kg)	16,00 m
Horizontal outreach, max.(bothsides narrow)	14,50 m
Platform capacity, max.	400 kg
Platform capacity (both sides narrow)	250 kg
Jib, movable	180°
Platform rotatable	180°
Turntable rotation, max.	450°
To be jacked up on ground slope of	16,7° / 30,0 %
Track drive, height- & width adjustable	24 cm / 22 cm
Gradeability, max.	16,7° / 30,0 %
Slope angle, max.	21,0° / 38,0 %
Travel speed, max.	3,0 km/h



Platform height (A)	1,10 m
Platform length (B)	1,20 m
Platform width (C)	0,80 m
Length (D)	7,70 m
Length without platform (E)	7,50 m
Height (F)	1,98 m
Width, min. (G)	1,58 m
Ground clearance, max. (H)	0,43 m
Track (length x width) (I)	1,92 m x 0,25 m
Stabilisation	
Wide: Length (J) x width (K)	5,51 m x 5,60 m
Narrow: Length (L) x width (M)	7,55 m x 2,99 m
Left or right narrow: Width (N)	4,30 m
Front or back narrow: Length (O)	6,53 m

0,31 m x 0,22 m

WEIGHT*

Total weight	4550 kg
Live load in travelling position	3,60 kN/m²
Live load in working position	1,81 kN/m²
Point load per outrigger plate, max.	32,00 kN

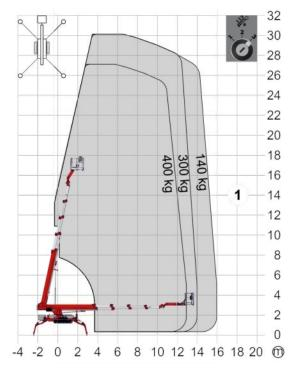
POWER SOURCES

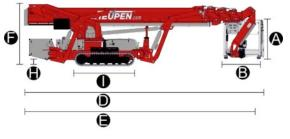
Standard power sources

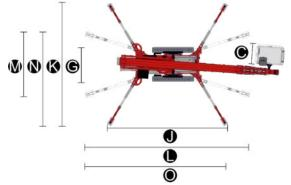
Outrigger plate (length x width)

Country specific 1-phase
Kubota D902 (16,1kW/21,9hp)
39,0 I
80V
Country specific, on request









STANDARDS

Harmonised standard DIN EN 280:2016



The technical data may deviate +/- 3% from the specified values.

* Weight and dimensions may vary depending on options and accessories.



LEO30Tplus

Equipment

CHASSIS

- Powerful track drive with hydraulic braking system
- Precise manoeuvring via sensitive remote control
- •White, non-marking rubber tracks with specially arranged profile for optimal grip
- Hydraulically height- and width adjustable crawler track drive

- Electrohydraulic stabilisation with automatic levelling and ground pressure sensor system
- Variable outrigger system
- wide supported
- narrowly supported
- left or right supported
- front or back supported
- ·Outrigger pads, steel

BOOM SYSTEM

- •Boom system made of steel/aluminium boom tubes
- ·All functions available via radio remote control
- ·Robust, lockable control panel
- •180° platform rotation for additional flexibility
- •Jib movable by 180°
- Platform changing system
- ·Coming home and memory function can be stored for any point on the work diagram and the point can be accessed once more at the touch of a button
- ·Radio control with display, two-line

POWER

- Electric motor (country specific 1-phase)
- Diesel engine Kubota D902 (16,1 kW / 21,9 hp)
- •Start-stop device for combustion engine via radio control

PRODUCTIVITY, SAFETY, QUALITY

- ·Hydraulic emergency lowering via electric pump
- Additional hydraulic drive for boom recovery via platform control
- •Power socket in the platform (country-specific 1-phase)
- •2 LED headlights (drive unit)
- •Detachable platform, attachment points for safety harnesses and tool tray
- Drive operation without platform possible
- Lockable storage box
- Protected, internal power track for platform
- ·Hydraulic system filled with biodegradable hydraulic oil
- ·High quality paint in RAL 3020 (red)
- Hydraulic cylinders in RAL 9006 (white aluminium)
- Engine unit & component support in RAL 9006 (white aluminium)
- •Unlockable check valve located directly on hydraulic cvlinders
- •Hydraulic system protected by pressure relief valves
- ·Display in the control panel
- ·Hour meter

OPTIONS*

- Battery drive (AGM) 80 V
- ·Custom paintwork, one colour, according to RAL scheme
- Custom paintwork, two colours, according to RAL scheme**
- ·Height cut-off for boom system, 2 set points
- Storage frame for sliding pads, lockable
- Hydraulic generator
- ·Tree package light, including
- 4 covers, piston rod (outrigger)
- · Tree package, including
- Tree package light
- Guard plate cover over hydraulic tank
- Guard plate cover over turntable
- Guard plate cover over control box
- Guard plate cover over rotary gearbox Additional display in the control box
- •Flashlights on the outrigger (12 V or 24 V)
- •Flashlights on the turntable (12 V or 24 V)
- •Flashlights on the platform (12 V or 24 V)
- •2 LED headlights (turntable)
- •1 LED headlight (platform)
- Platform ladder monitoring system with boom function cut-off
- ·Additional connections on the platform
- Snap hook, boom tubes
- TOPS (TEUPEN Operator Protection) for platform sizes 900x800 or 1200x800
- TOPS (TEUPEN Operator Protection) for platform sizes 1500x800 or 2000x800
- •Platform 900 x 800
- •Platform 1500 x 800
- •Platform 2000 x 800
- Handrail protection for platform

for sizes 900x800, 1200x800, 1500x800, 2000x800

ACCESSORIES

- Safety harness
- •Sliding pad (900 x 300 x 80 mm)
- •Track mat (2000 x 800 x 15 mm)
- Lifting device (450 kg capacity)
- •Additional platform 900 x 800
- •Additional platform 1500 x 800
- Additional platform 2000 x 800

OFFICIAL DISTRIBUTOR

Alfa Access Services Ltd Unit 1 & 2, The Camp Wood Lane, Ramsey Huntingdon, PE26 2XB United Kingdom







Product specifications are subject to change without notice or obligation. Photographs and drawings in this document are for illustrative purposes only. Refer to the appropriate Operator's Manual for instructions on the proper use of this equipment. Failure to follow the appropriate Operator's Manual when using our equipment or to otherwise act irresponsibly may result in serious injury or death. The only warranty applicable to our equipment is the standard written warranty applicable to the particular product and sale and we make no other warranty, expressed or implied. Products and services listed may be trademarks, service marks or trade-names of TEUPEN Maschinenbau GmbH and/or its corporate entities in the U.S.A. and many other countries. "TEUPEN", "Access redefined" and "LEO Series" are registered Trademarks of Teupen GmbH in the United States of America and many other countries. © 2025 TEUPEN Maschinenbau GmbH.



Weight and measurements may vary depending on options and accessories. Except metallic coatings, signal- or special colours.